

DIRECTORY

Contents

Building History Practical Information The Place Dimitressa 4 General Information Airline Services City Points of Interest Usef ul Information Nearest Hospitals Embassies Television Electrical Appliances Instructions Country Codes & Time Zones



Dear Guest,

The management and staff of Hestia Luxury Apartments Dimitressa 4 welcomes you to Athens.

During your stay please do not hesitate to contact our Guest Experience Team for any requirements you may have.


We wish you a comfortable and a pleasant stay.

Address: 4 Dimitressa str. Building, 11528 Athens

Phone: +30 6972424788

E-mail: info@hestia-apartments.com





Discover the finer side of Athens at our apartments on Dimitressa Street, a short walk away from the New National Gallery and leisurely walk from Kolonaki, Athens' most prestigious district. With a great location on a quiet residential street, the property is close to Athens' happening concert hall, Megaro Mousikis, and the metro station by the same name.

The area is affectionately called "Hilton" after the iconic luxury hotel that shaped it over five decades (from 1963 to 2022) before closing for renovation. Dimitressa 4 is also a short walk away from the exclusive Kolonaki district with its vibrant nightlife and upscale shopping. It is very close to numerous trendy cafés, fine restaurants, hip bars and intriguing attractions, as well to Downtown Athens just 20 minutes away by foot.

Dimitressa 4 Hestia Luxury Apartments was not always been the hotel that you can admire today! It has host various business colleges, making the building the core of Dimitressa's life.

On the inside, the rooms are bathed in understated luxury and a light palate of colors that immediately make you feel comfortable, complete with all modern amenities, from superbly equipped kitchens to impeccable climate control. This is the ideal address not only for businesspeople and digital nomads but also for all travelers seeking a higher level of comfort in a very central location.

Building HISTORY

Practical

INFORMATION

Smart - Locks

Passwords for smart-locks are shared with you via the relevant confirmation email, feel free to check your emails. For your safety please do not share your password with people you don't know.

Car Rental

For self-drive or chauffeur driven car hire, our Guest Experience Team can arrange a variety of vehicles to meet your personal requirements.

Late Check Out

Please contact our Guest Experience Team if you require your room after the official check out time. There is an additional charge for extension of your stay until 18:00.

Credit Cards We accept all kind of credit cards.

Electricity Power supply in your room is 220 Volt.

Fire Emergency

If for any reason you suspect a fire, call immediately our Guest Experience Team. If the fire alarm sounds, evacuate your room at once and use the stairs. Do not use the elevators. In case of fire, push the fire alarm button located in the hall, do not use the elevators. Fire extinguishers can be found on each floor. All our rooms are equipped with smoke detectors.

Florist

If you require any floral arrangements or flowers to send, our Guest Experience Team will be glad to help you.

Hairdresser

Our Support Team will be glad to set an appointment for you.

Heating/Air Condition Each apartment has a thermostat control in order to adjust the temperature you wish.

Housekeeping

Please contact our Guest Experience Team if you require any extra bath towels, pillows or duvet.

Internet

The password of your Wifi is shared with you via the relevant confirmation email, feel free to check your emails. There is available Wireless Internet in all rooms and public areas of the hotel.

Lost & Found

If you miss or have lost anything during your stay, please do not hesitate to contact our Support department.

Non-Smoking

The hotel is characterized as Non-Smoking. Smoking (including e-cigarettes) is therefore not permitted inside, in case of smoking inside we will charge you a penalty of €250. Please feel free to request a room with a balcony or use the roof top.

Pets

For the interest of hygiene, pets are not allowed in the property.

Restaurants

Our team is pleased to recommend restaurants or make reservations in a restaurant of your choice.

Safe Box

According to the Greek Civil Code, the hotel cannot be held responsible for any loss of money, jewelry or any other valuable possession belonging to the guest. However, for better protection of the valuables, you can use the safe boxes which are in your apartment.

Taxi / Transfer

Should you require a taxi or transfer, please contact our Guest Experience Team.


Banking


Branches and ATMs of all the main Greek banks can be found around Areos Park.

Tap Water

Water quality may vary in different countries. Prefer always bottled water.

4 the Place Dimitressa







the Place Dimitressa 4













General

INFORMATION

European Emergency Number 112 Police 100 First Aid 166 Fire Department 199 Tourist Police - Visitors Help Office +30 210 3222230 National Hellenic Tourist Organization +30 210 8707000 Eleftherios Venizelos Athens Airport +30 210 3530000 Time 14844 All Greece Weather Forecast 14944

Airlines

SERVICES

Aegean Airlines 8011120000, +30 210 6261700 Air France +30 211 1809474 Alitalia +30 210 9988900 Austrian Airlines +30 210 9601240 British Airways 00800 44 146798 Emirates +30 210 9333400 KLM +30 211 1809473 Lufthansa +30 210 6175200 Swiss Int'l Airlines +30 210 6175320 Turkish Airlines +30 210 9885700



City Points of interest

Sightseeing

Acropolis: It is listed by UNESCO as a protected monument of cultural heritage. The greatest and finest sanctuary of ancient Athens, dedicated primarily to its patron, the goddess Athena, dominates the center of the modern city from the rocky crag known as the Acropolis.

Opening Hours Summer 08:00 - 20:00, Winter 08:00 - 15:00 Tel. +30 210 3214172

Acropolis New Museum: The museum is located by the southeastern slope of the Acropolis hill, on the ancient road that led up to the "sacred rock" in classical times. The motivation for the construction of the new museum was that in the past, when Greece made requests for the return of the Parthenon Marbles from the United Kingdom.



(see the brochures at our desk on the ground floor)



Temple of Zeus: It is the biggest temple dedicated to Zeus, the King of Olympian gods who saved the city from a de- structive flood. The constructions lasted 400 years. Opening Hours Summer 08:00 - 20:00, Winter 08:00 - 15:00 Tel. +30 210 9226330

Ancient Agora: The Agora was the heart of ancient Athens, the focus of political, commercial, administrative and social activity, the religious and cultural center, and the seat of justice. Opening Hours Summer 08:00 - 20:00, Winter 08:00 - 15:00 Tel. +30 210 3210185

Odeon of Herodes Atticus: The theater was built in A.D. 161 by Herodes Atticus, an important Greco-Roman politician and sophist. In 1950 it was renovated in its current form in order to host modern music events. Artists that performed at the Odeon of Herodes Atticus include Maria Callas, Elton John, Florence and the Machine and many more."

Opening Hours Summer 08:00 - 20:00, Winter 08:00 - 15:00 During Summer months it opens for music events after sunset. Tel.+30 210 3241807





Roman Agora: After the invasion of the Herulae in A.D. 267, the city of Athens was restricted to the area within the Late Ro- man fortification wall, and the administrative and commercial center of the city was transferred from the Ancient Agora to the Roman Agora and the Library of Hadrian.

Opening Hours Summer 08:00 - 20:00, Winter 08:00 - 15:00 Tel.+30 210 3245220



Kerameikos: As suggested by its name, Kerameikos was a settlement of potters and vase painters, and the main production center of the famous Attic vases. Those parts of the Kerameikos that were located near the riverbank suffered continuously from the overflowing river, and so the area was converted into a buri- al ground, which gradually developed into the most important cemetery of ancient Athens.

Opening Hours

Summer 08:00 - 20:00, Winter 08:00 - 15:00 Tel. +30 210 3463552



Ancient Temple of Poseidon in Sounion: Cape Sounion, is famous for its strategic location as the southernmost tip of Attica, the rich silver mines and the temple of Poseidon.

Opening Hours Summer 08:30 - Sunset, Winter 09:00 -Sunset Tel. +30 22920 39363

Philopappou: It is the terrace of Athens, perfect for a short es- cape in the city center. Philopappou area extends to three hills with important points of interest such as Pnyx, the Observatory of Athens, Philopappou Monument and the theater of Dora Stratou.

Lycabettus Hill: The second highest hill of Athens with spectacular view of the whole city. People can visit St. George by the funicular. On the top, there is also one of the most important open-air theaters.

Central Food Market: It is the biggest and the oldest market of Athens, an attraction for locals and tourists, not only for the historic building of 1886 but for the picturesque small streets where spices and traditional Greek products, may be found in abundance.







Useful INFORMATION

Nearest HOSPITALS

1. Athens General Hospital "G. Gennimatas" Mesogeion 154, 11527, Athens Tel. +30 210 7701211-5 2.Regional General Hospital "Evagelismos" Ipsilantou 45-47, 10675, Kolonaki, Athens Tel. +30 210 7201000 3. Regional General Hospital "Laiko" Agiou Thoma17, 11527, Goudi Athens Tel. +30 210 7456000 4. Athens General Hospital "Ippokrateio" Vas. Sofias 114, 11527, Ampelokipoi Athens Tel. +30 210 7483770 5. Athens Private Central Clinic Asklipiou 31 & amp; Navarinou, 10680 Athens Tel. +30 210 3674002 6. Children's Regional General Hospital "Agia Sofia" Therianou 4-6, 11473, Athens

Tel. +30 210 3349100

Local Dentist: +30 2103252105

EMBASSIES

Albania+30 210 6876200 Argentina+30 210 7224710 Austria+30 210 7257270 Australia +30 210 8704000 Belgium+30 210 3617886 Brazil+30 210 7213039 Bulgaria+30 210 3617886 Canada+30 210 7273400 Chile+30 210 8071020 China +30 210 6723819 Croatia+30 2106777033 Cyprus +30 210 3734934 Czech Republic +30 210 6713755 Denmark +30 210 7256440 Egypt +30 216 0002700 Finland +30 210 7255860 France +30 210 3391000 Germany+30 210 7297988 Great Britain +30 210 7272600 Holland +30 210 7254900 Hungary +30 210 7256800 Iceland +30 210 6208103 India+30 210 7216481 Indonesia + 30 210 6774692 Italy +30 210 3617260 Iran +30 210 6741436 Iraq +30 210 6722330 Ireland +30 210 7232771 Israel+30 210 6705500

Japan +30 210 6709900 Jordan+30 210 6744161 Korea+30 210 6984080 Lithuania +30 210 7294356 Luxemburg +30 210 7256400 Malta+30 210 7785138 Mexico +30 210 7294780 Morocco+30 210 6744210 New Zealand +30 210 6924136 Norway+30 210 7246173 Peru+30 210 7792761 Philippines +30 210 6721837 Pakistan+30 210 729 0214 Poland +30 210 6797700 Portugal +30 210 7290096 Russia+30 210 6725235 Saudi Arabia+30 210 671 6911 Serbia+30 210 7472350 Spain +30 210 9213123 South Africa+30 210 6178020 South Korea+30 210 6984080 Sweden +30 210 7266100 Switzerland +30 210 7230364 Turkey+30 210 7263000 Ukraine+30 210 6800231 UAE +30 210 6770220 UK+30 210 7272600 USA+30 210 7212951

TELEVISION

Channel 1. 40 SMILE Channel 2. BBC WORLD Channel 3. FRANCE 24 Channel 4. TVS MONDE Channel 5. T VE International Europe Channel 6. CANAL 24h Channel 7. BVN TV Channel 8. ZDF Channel 9.3 SAT Channel 10. KIKA Channel 11.RTL AUSTRIA Channel 12. ZWEI AUSTRIA Channel 13. EUROSPORT 1 Deutschland Channel 14. BBC WORLD Channel 15. DV ENGLISH Channel 16. RUS EUROPE Channel 17. RAI 1 Channel 18, RAI2 Channel 19. RAI 3 Channel 20. CGTN Channel 21.CGTN DOCUMENTARY Channel 22. TNT WORLD HD Channel 23. RIK Channel 24. ERT 1 HD Channel 25. ERT 2 HD Channel 29. ERT 3 HD Channel 30. ALPHA HD Channel 31. ANT1 HD Channel 32. STAR HD Channel 33. MEGA HD Channel 34. SKAI HD Channel 35. MTV HD Channel 36. OPEN TV Channel 37. VOULI Channel 38. MAD Channel 39. RISE TV Channel 40. NICKELODEON

Electrical

APPLIANCES MANUAL

Dish Washer

- 1. Open the Dish Washer
- 2. Find the soap space and place the cleaning tablet
- 3. Make sure you have placed all the dirty dishes in the Dish Washer between racks
- 4. Close the door of the Dish Washer
- 5. Select the cleaning program you want to use
- 6. Press Start

DeLonghi Nespresso Machine

- 1. Rinse out the water reservoir, then fill it most of the way with fresh tap water
- 2. Press the "lungo" button, which will turn the unit on
- 3. Slide the reservoir into place on the back of the Nespresso
- 4. Place a large mug
- 5. Press the "lungo" button to start rinsing the machine

Morris Kettle

- 1. Fill your electric kettle with water
- 2. Set the kettle on its base
- 3. Flip the power switch on the backside of the kettle to the "On" position
- 4. Allow 2-4 minutes for the water to begin boiling
- 5. Handle the kettle with caution while it's hot

Safe Box

Inside your wardrobe you will find a safe box. Instructions:

To Lock: While the door is open, press the reset button located on the back side of the door. The yellow light will be on with a short beep. Please input the user code (from 3-8 digits) using any number from "0" to "9" within 15 seconds, then press "A" or "B" to confirm it. Then close the door and turn the round opening knob anti-clockwise to lock it.

To open: Enter the same 3-8 digits code and press "A" or "B". The green light will be on. Please turn the round knob clock-wise within 5 seconds and pull out the door to open the safe.

Please keep the safe open when you check-out.

Microwave

- 1. Select the type of food that you are cooking by pressing the My plate button once or more times
- 2. Select the size of the serving by turning the dial Knob
- 3. Press the start button

Cooking starts and when it has finished

- 1. The oven beeps 4 times
- 2. The end reminder signal will beep 3 times
- 3. The current time is displayed again

Ceramic Hobs

Switching on manually

- 1. Touch the sensor for selecting the cooking zone you want.
- 2. Select the power level you want.
- 3. While the power level is flashing, touch the sensor.
- 4. Touch the sensor for selecting the front right cooking zone.
- 5. Select the power level you want.

6. While the power level is flashing, touch the sensor. The selected power setting is shown in the front right cooking zone display, the rear right cooking zone display goes out.

Switching off the extended cooking area

- 1. Touch the sensor for selecting the cooking zone you want.
- 2. The power level will flash in the cooking zone display and the indicator lamp for the extended cooking area will light up constantly.
- 3. Touch the sensor repeatedly until the indicator light goes out.

When "Lo" sign appears :

Touch the key lock control. If all heating zones are switched off the timer indicator will show "Lo": If one or more heat- ing zones is switched on the timer indicator will flash between "Lo" and "–". To unlock the controls: Touch and hold the key lock control for approx. 20 seconds until the sign goes off.





Country Codes

& TIME ZONES

Albania	+355
Argentina	+54
Australia	+61
Austria	+43
Bahamas	+1 242
Bahrain	+973
Belgium	+32
Bosnia and Herzegovina	+387
Brazil	+55
Bulgaria	+359
Canada	+1
Chile	+56
China	+86
Colombia	+57
Croatia	+385
Cyprus	+357
Czech Republic	+420
Denmark	+45
Egypt	+20
Estonia	+372
Finland	+358
France	+33
Georgia	+995

Germany	+49
Greece	+30
Hong Kong	+852
Hungary	+36
India	+91
Indonesia	+62
Iran	+98
Iraq	+964
Ireland	+353
Israel	+972
Italy	+39
Japan	+81
Korea, North	+850
Korea, South	+82
Latvia	+371
Lebanon	+961
Libya	+218
Lithuania	+370
Luxembourg	+352
Macedonia	+389
Malaysia	+60
Malta	+356
Mexico	+52

Monaco	+377
Netherlands	+31
New Zealand	+64
Norway	+47
Poland	+48
Portugal	+351
Romania	+40
Russia	+7
Saudi Arabia	+966
Serbia	+381
Singapore	+65
Slovakia	+421
Slovenia	+386
South Africa	+27
Spain	+34
Sweden	+46
Switzerland	+41
Syria	+963
Turkey	+90
Ukraine	+380
UK	+44
USA	+1





